

KRISTAL Glass Shelf Support



KRISTAL is a glass shelf support boasting a unique design with fresh, modern aesthetics.

Advantages/Benefits

- ✓ Allows furniture to be delivered with the shelves pre-mounted.
- ✓ Comes with two layers of soft engineering plastic on both the upper and the lower sides, locks the shelf perfectly, and reduces the risk of damage to the shelf.
- ✓ Locking and unlocking the shelf is quick and easy with KRISTAL.
- ✓ Made of zinc alloy.
- ✓ Exclusive to Richelieu.

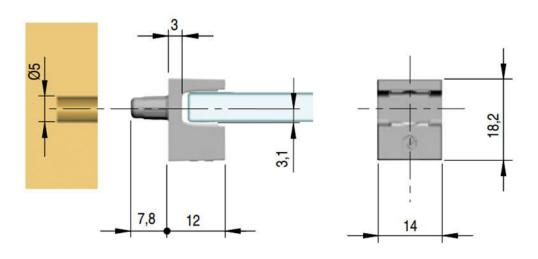


Product number	Glass Thickness	Fixing	Finish
161130140	5 to 6mm (3/16" to 1/4")	Ø 5mm pin	Bright Chrome

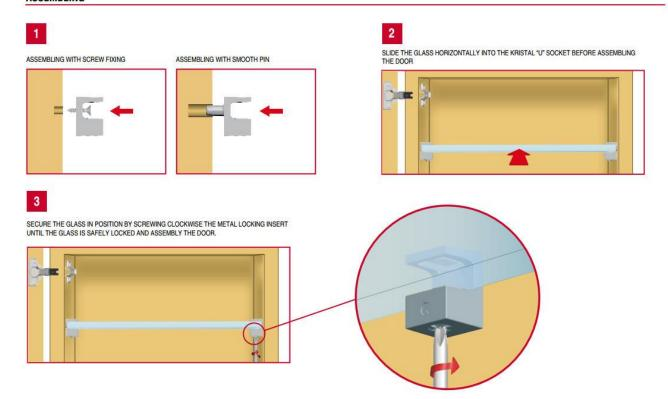


KRISTAL Glass Shelf Support

Technical drawing & Assembly



ASSEMBLING





KRISTAL Glass Shelf Support

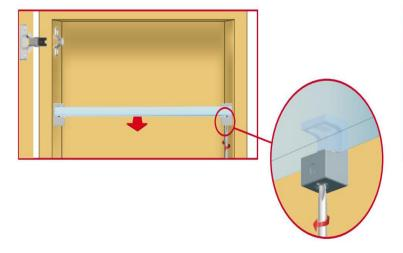


Assembly

SHELF ASSEMBLING AND REPOSITIONING

SHELF REMOVAL

REMOVE THE DOOR FIRST AND UNSCREW THE METAL LOCKING INSERT ANTICLOCKWISE UNTIL YOU CAN EASE THE GLASS OUT.



SHELF REPOSITIONING
TO REPOSITION THE SHELF REPEAT OPERATIONS AS SHOWN IN PCS. 2-3.

