

3/4 Extension Slide

ADJUST
75 lb.* [34 kg] Capacity
Optional Face Frame Mounting
Vertical Drawer Adjustment Cam

APPLICATIONS: For use in medium duty box drawers, store fixtures, residential and institutional furniture, and laboratory furniture. *Use for side mount only.* This product is covered by U.S. (6,145,945) and various foreign patents issued and/or pending.

2132C QUICK REFERENCE

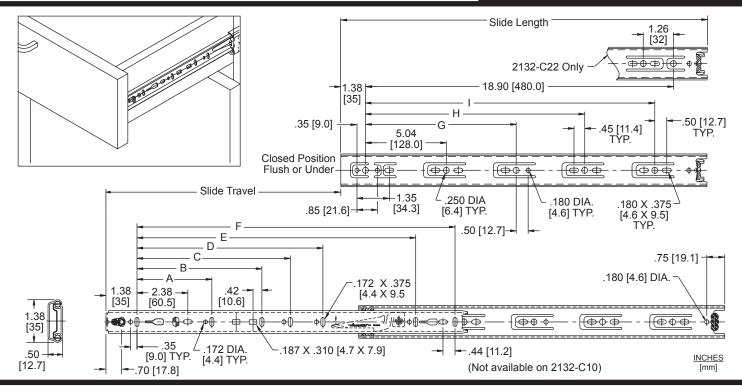
Total necessary side space: .50" +.062 x 2 Length: 10"–28"

Overall slide dimensions: .50" x 1.38"

Minimum drawer height: 1.38"

Load rating: 75 lbs.

hold-in detent, silenced in and out.



.50" +.062 / -.000 (1/2" +1/16" / -0) Available in clear electro-zinc (C), or black **Side Space Finish** [12.7 mm +1.6 / -0.0] zinc (CB) Even lengths 10"-28" [250 mm-700 mm] Mounting Side, optional face frame brackets Length Movement Steel ball bearings **Travel** 3/4 extension 75 lbs.* [34 kg] per pair Also Drawer member cam action vertical Load adjustment, lever disconnect, positive stop, Height 1.38" [35.0 mm]

Part Number	Slide Length	Slide Travel	Α	В	С	D	E	F	G	Н	I
2132-C10	9.84 [250]	6.42 [163]	3.78 [96.0]					7.56 [192.0]			
2132-C12	11.81 [300]	8.08 [205]	3.78 [96.0]					9.53 [242.0]	8.82 [224.0]		
2132-C14	13.78 [350]	10.25 [260]	5.04 [128.0]					11.50 [292.0]	8.82 [224.0]		
2132-C16	15.75 [400]	11.05 [281]	5.04 [128.0]					13.47 [342.0]	8.82 [224.0]		12.60 [320.0]
2132-C18	17.72 [450]	13.02 [331]	5.04 [128.0]	8.82 [224.0]				15.43 [392.0]	8.82 [224.0]		13.86 [352.0]
2132-C20	19.69 [500]	14.79 [376]	5.04 [128.0]	8.82 [224.0]				17.40 [442.0]	8.82 [224.0]		16.38 [416.0]
2132-C22	21.65 [550]	16.34 [415]	5.04 [128.0]	8.82 [224.0]	12.60 [320.0]			19.37 [492.0]	8.82 [224.0]	13.86 [352.0]	See Above
2132-C24	23.62 [600]	17.74 [451]	5.04 [128.0]	8.82 [224.0]	12.60 [320.0]			21.34 [542.0]	8.82 [224.0]	13.86 [352.0]	18.90 [480.0]
2132-C26	25.59 [650]	19.20 [488]	5.04 [128.0]	8.82 [224.0]	12.60 [320.0]	16.38 [416.0]	21.42 [544.0]	23.31 [592.0]	8.82 [224.0]	13.86 [352.0]	21.42 [544.0]
2132-C28	27.56 [700]	20.70 [526]	5.04 [128.0]	8.82 [224.0]	11.34 [288.0]	16.38 [416.0]		25.28 [642.0]	8.82 [224.0]	13.86 [352.0]	21.42 [544.0]

^{*} Load rating based on an 18" slide in a 16" wide drawer cycled 50,000 times.

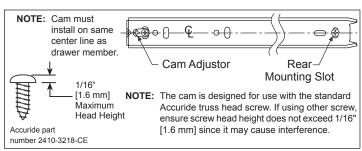
Installation Instructions

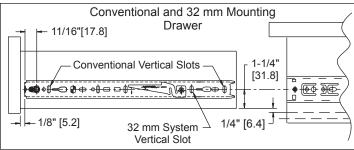
Install Cabinet Member

- Separate slide members by lifting up the disconnect lever and pulling apart members.
- 2. Install cabinet (large) member first. For applications with an overlay drawer front, refer to figure 1 for conventional mounting and figure 2 for 32 mm system mounting. For applications with an inset drawer front, set the slide back the thickness of the drawer front plus 1/8" [3.2 mm].

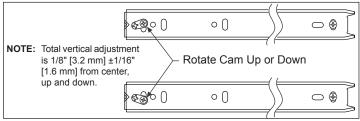
Install Drawer Member

3. Install the drawer member with a screw through the cam adjuster and through a hole or slot at the rear.

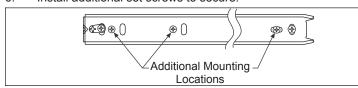




- Make sure the ball bearing retainers in the cabinet side are fully forward. Install drawer into cabinet. Close the drawer.
- Open the drawer and rotate the cam with a Phillips or Pozi screwdriver to vertically position the drawer in relation to the cabinet.

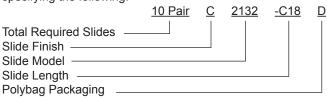


Install additional set screws to secure.

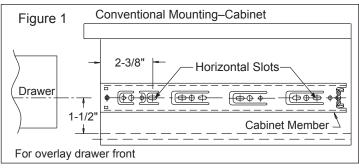


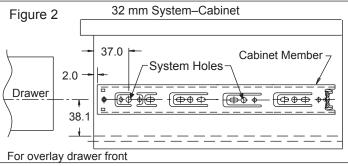
Slide Ordering Instructions

Complete your slide order for Accuride model 2132C by specifying the following:



Copyright © 2007 Accuride International Inc. 3700-9391(9392)-MK547-R12-0907

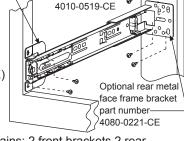




Optional Face Frame Brackets

Face frame brackets are ordered as a kit or in bulk. Brackets are available in clear zinc finish only. Mounting screws are not included.

For bulk, order 2 front brackets (P/N 4010-0519-CE) and 2 rear brackets (P/N 4080-0221-CE) per pair of slides. To order kits, specify part number



Optional front clip-on

bracket part number

4180-0321-XE. Each kit contains: 2 front brackets 2 rear brackets, and installation instructions. Order 1 kit per pair of slides.

Packaging

Distributor (D) Pack: All lengths are packaged 10 pair per box. Available in clear zinc (C) only. Polybag includes one pair of slides with mounting screws.

Bulk (P) Pack: All lengths are packaged 10 pair per box. Available in clear zinc (C) and black zinc (CB). Slides and screws are ordered and packaged separately.

Specifications

Slide members and ball retainers: Cold rolled steel Ball bearings: Carburized steel/acetal polymer

NOTE: Specifications, materials, prices, terms, and delivery are subject to change without notice.

curide

ACCURIDE INTERNATIONAL INC.

12311 Shoemaker Avenue Santa Fe Springs, CA 90670

TEL (562) 903-0200 FAX (562) 903-0208

www.accuride.com

Manufacturing, Engineering, and Sales

United States • Germany • Japan • Mexico • United Kingdom • China

Copyright © 2007 Accuride International Inc. 3700-9392(9391)-MK049-R12-0907