Richelieu

TRIGON


Corner Cabinet Storage System



Left opening shown in the large photo above.
Right opening shown in the small photo with 3rd tray (600mm / 24" model).



Forward movement prevents interference with adjacent appliances or cabinets.



The 450mm (18") set includes:

1 mechanism and 2 trays

For a 600m (24") double set, Order one left set and one right set

- 1 mechanism and 2 shelves Left
- 1 mechanism and 2 shelves Right

The TRIGON system reinvents storage for corner cabinets (Frameless or Face-frame). Not only is it the first system on the market to offer an optional 3rd shelf, but it is also offered in a single (1 set of 2 shelves) or double corner (2 sets: one left and one right) version.

Features and Benefits

- A system that allows you to transform a blind corner into functional storage space.
- Forward movement prevents interference with adjacent appliances or cabinets.
- Versatile, TRIGON is offered as a set of 2 trays and with an optional 3rd upper tray.
- Available for 450mm (18") corner cabinet (Left or Right) and for 600mm (24") corner cabinet in Double version (Left and right). The Double version is only available for 600mm (24").
- If the interior cabinet height permits, there is the possibility to add a 3rd shelf for items having a reduced height (eg: Utensils, spices, etc.).
- Each tray has a weight capacity of 25KG pulls out individually.
- Each shelf can e easily adjusted in height independently.
- Easy to clean.
- Trendy dark gray finish
- Optional soft-close mechanism available per tray (sold separately)

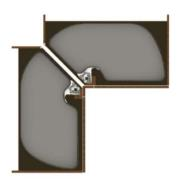
Code	Description	Min. interior dimensions required. W x D X H	Min. Opening Width	Finish
62414503910	TRIGON 450mm (18") Left 2-Shelf	862mm x 510mm x 724mm (33 15/16" x 20 1/16" x 28 ½")	412mm (16 ¼")	Dark Grey
62414513910	3rd Shelf 450mm (18") Left (optional)	* For use with the 450mm (18") Left only		Dark Grey
62424502910	TRIGON 450mm (18") Right 2-Shelf	862mm x 510mm x 724mm (33 15/16" x 20 1/16" x 28 ½")	412mm (16 ¼")	Dark Grey
62424512910	3rd Shelf 450mm (18") Right (optional)	* For use with the 450mm (18") Right only		Dark Grey
62516203910	TRIGON DOUBLE 600mm (24") Left 2-Shelf	862mm x 510mm x 724mm (33 15/16" x 20 1/16" x 28 ½")	562mm (22 1/8")	Dark Grey
62526013910	3rd Shelf 600mm Left (Optional)	* For use with the 600mm (24") Left only		Dark Grey
62526202910	TRIGON DOUBLE 600mm (24") Right 2-Shelf	862mm x 510mm x 724mm (33 15/16" x 20 1/16" x 28 ½")	562mm (22 1/8")	Dark Grey
62526012910	3rd Shelf 600mm Right (optional)	* For use with the 600mm (24") Right only		Dark Grey
62610390	1 "Soft Close" Mechanism Left (optional)	* Order one LEFT "Soft close" per shelf		Dark Grey
62620290	1 "Soft Close" Mechanism Right (optional)	* Order one RIGHT "Soft close" per shelf		Dark Grey



TRIGON

Corner Cabinet Storage System

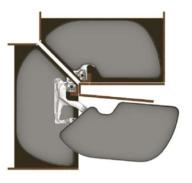
TECHNICAL INFORMATION



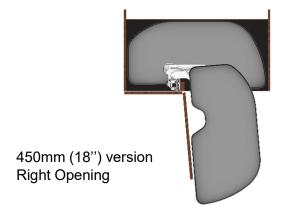
Double corner version for 600mm (24") cabinet

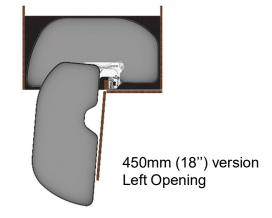


Double corner version Right Opening



Double corner version Left Opening







Easy to adjust Shelf heights without tools



Easy to install. Shortest time required