


CIELO WALL BED MECHANISM WITH MANUAL U-SHAPED LEG



MULTIFUNCTIONAL WALL BED MECHANISM WITH VERTICAL OPENING

The opening gap is reduced, making it more aesthetically pleasing when closed compared to similar products on the market.


This wall bed mechanism set is yet another innovative product from Richelieu. With the Cielo Manual folding bed mechanism, you can organize multifunctional rooms and save space, allowing you to stay faithful to your design for both the room and its intended applications.

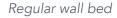
CIELO MULTIFUNCTIONAL WALL BED MECHANISM



ADVANTAGES AND BENEFITS

Minimal cabinet reveal







Cielo Manual

- The two legs are held together by a metal rod, so only one movement is needed to open them
- Piston mechanism for smooth and easy opening
- Accommodates most standard mattress sizes

No.	Vertical opening	
822513	Queen - Half-Frame	

SPECIFICATIONS

- Static load capacity: 441 lb (200 kg)
- Matress thickness: 7" 10" (180 250 mm)
- Height of the Leg: 13 1/2" (342 mm)
- Material: Steel
- Finish: Matte Nickel
- Includes all the mechanical components required for assembly and for the system to function

REQUIRED PRODUCTS

Piston for vertical opening mechanism

No.	Dyn. load rating
841100V45	88.2 lb (40 kg)
841000V50	99.2 lb (45 kg)
841300V55	121 lb (55 kg)
841500V70	143 lb (65 ka)

No.	Dyn. load rating
841600V75	154 lb (70 kg)
841800V85	187 lb (85 kg)
841900V10	220 lb (100 kg)



