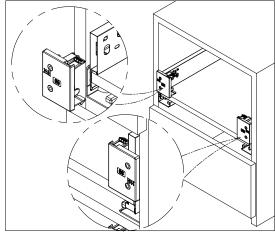
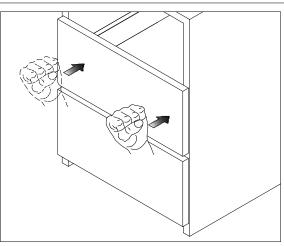
#808JIG89 OPTIMIZ-R - Drawer Front Marking Jig

OPTIMIZ-R 89mm & 121mm

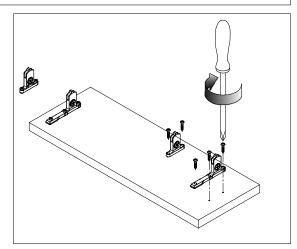


Insert marking jigs #808JIG89 into both left and right drawer sides.

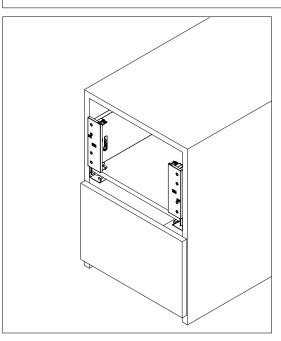
OPTIMIZ-R 185mm



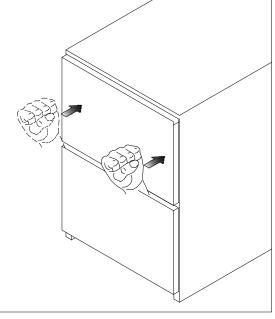
Position drawer front and tap to mark.



89mm drawer: Mount all screws by marks 121mm drawer: Mount two bottom screws by marks, and then mount the top screw.



Insert marking jigs #808JIG185 into both left and right drawer sides.



Position drawer front and tap to mark.

Mount all screws by marks.