blum

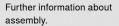
Beautifully functional



www.blum.com

Optimised: the assembly

With the AVENTOS HK top, particular value has been placed on simple and precise installation and assembly. Choose between two symmetrical lift mechanism types – and two types of assembly. Thanks to the new assembly position, the drill holes are identical for every application and cabinet height.





www.blum.com/ hktopassembly

Ablum

Lift mechanism with positioning template

This type of lift mechanism enables precise installation in the cabinet using the cabinet top panel and front edge. No pre-drilling is necessary.

Assembly with pre-mounted system screws

With two symmetrical system screws and two pegs, this type of lift mechanism can even be installed on the loose cabinet side. Four drill holes in the 32 mm system are required for this.



Adjustment using TORX screws

AVENTOS HK top is based on TORX technology. This provides optimum support for precise and easy adjustment.



Lift mechanism adjustment from the front

Lift mechanism adjustment can be carried out from the front without having to remove the cover cap. This means the lift system will stop in any desired position.

TIP-ON for AVENTOS HK top

AVENTOS HK top



956A1201

Order specification

•	

Lift mechanism set			
Symmetrical with pre-mounted system screws			
LF	ow		
420–1610	107°	22K2310T	
930–2800	107°	22K2510T	
1730–5200	100°	22K2710T	
3200-9000	100°	22K2910T	
Max. front weight 18 kg for two lift mechanisms			

TIP-ON set		4	
	Colour	Material	
	SW R7036	Plastic	
956.1004	Short version: up to KH 500 mm		1
956A1004	Long version: from KH 501 mm		· · ·
	Consisting of: 1 x TIP-ON 1 x screw-on catch plate 1 x chipboard screw 609.1500 1 x glue-on catch plate		0
	SW R7036 9 KH 500 mm KH 501 mm plate v 609.1500	Plastic Short version: up to Long version: from I Consisting of: 1 x TIP-ON 1 x screw-on catch 1 x chipboard screw	1.0

Straight adapter plate

5

Colour

Short version

Long version

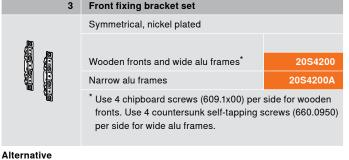


Alternative

1	Lift mechanism se	t	
,	Symmetrical with chipboard screws incl. positioning template		
	LF	ow	
	420–1610	107°	22K2300T
2	930–2800	107°	22K2500T
	1730–5200	100°	22K2700T
	3200-9000	100°	22K2900T
	Max front weight 18 kg for two lift mechanisms		

2	Cover ca
	Material
	Plastic
	Consist 2a 1 x
and a second sec	2b 1 x 2c 2 x s

2	Cover cap set		
1	Material	Colour	
	Plastic	HGR SW TGR	22K8000.N
	Consisting of: 2a 1 x large cover 2b 1 x large cover 2c 2 x small cover	1 /	um logo
3	Front fixing brack	et set	



	Front fixing bracket		
a	Symmetrical, nickel plated		
	EXPANDO T	2 x	20S42T1
4	EXPANDO T for thin fronts		

LF Power factor

- KH Cabinet height
- OW Opening angle (infinitely adjustable)

	Cruciform adapter plates	
	Colour	
5	RAL 7036 platinum grey (R7036)	
	Long version	956A1501

Silk white (SW), RAL 7036 platinum grey (R7036)

Accessories

Alternative

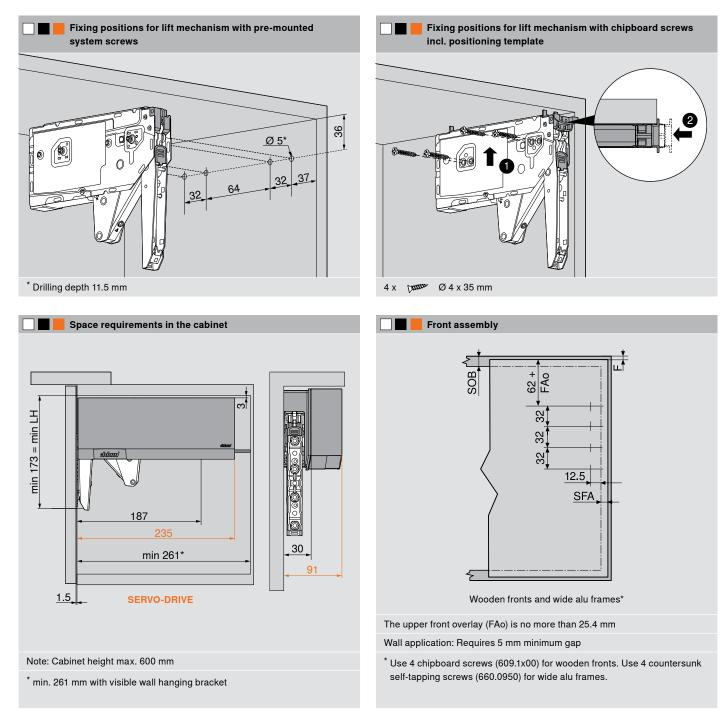
	Universal individual template	
×.		
		65.1051.02
	Marking template for AVENTOS HK top	



Standard, TIP-ON and SERVO-DRIVE for AVENTOS HK top

Ablum

Planning





F GapFAo Upper front overlayLH Internal cabinet height

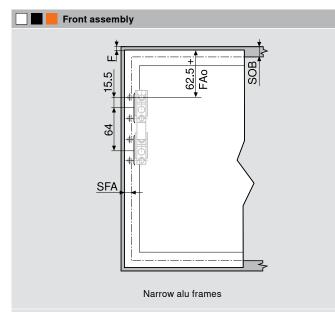
SFA Front overlay of the side panel SOB Top panel thickness

Standard, TIP-ON and SERVO-DRIVE for AVENTOS HK top

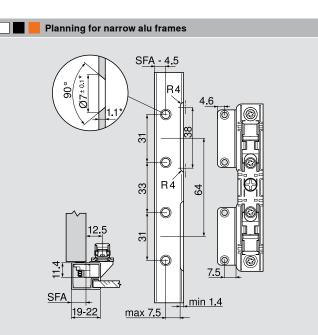
AVENTOS HK top



Planning

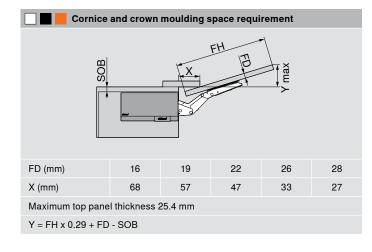


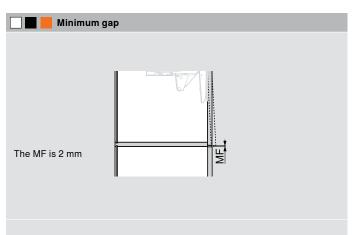
The upper front overlay (FAo) is no more than 25.4 mm Wall application: Requires 5 mm minimum gap



For frame width 19 mm: SFA of 11-18 mm possible

 * When changing material thickness, adjust the assembly dimensions accordingly

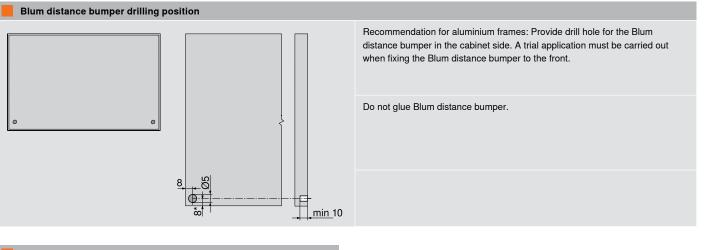


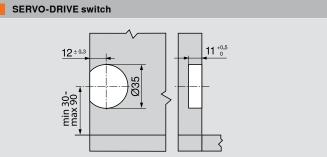


Standard, TIP-ON and SERVO-DRIVE for AVENTOS HK top

Ablum

Planning



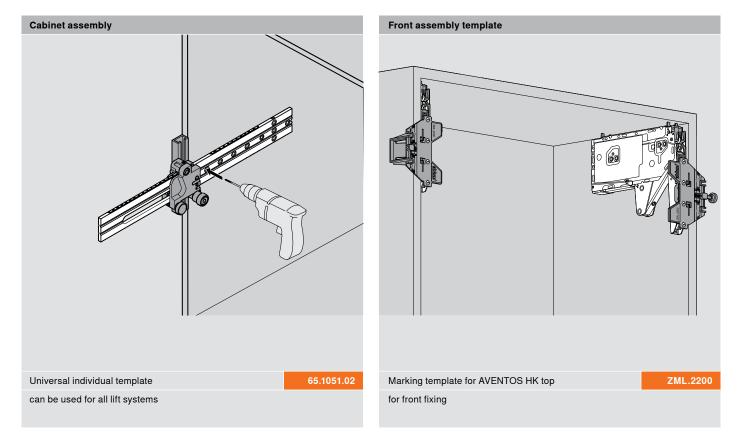


Standard, TIP-ON and SERVO-DRIVE for AVENTOS HK top

AVENTOS HK top



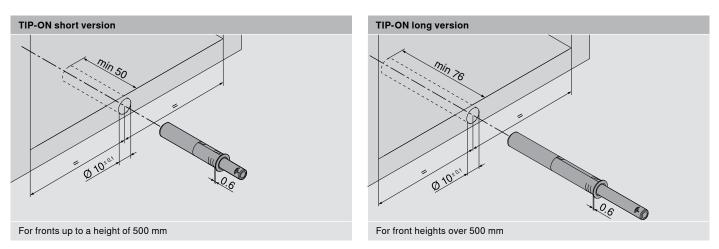
Planning



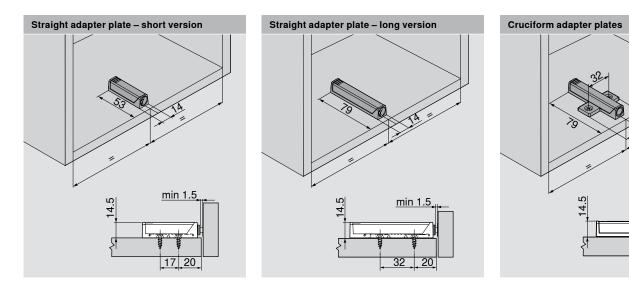
TIP-ON planning



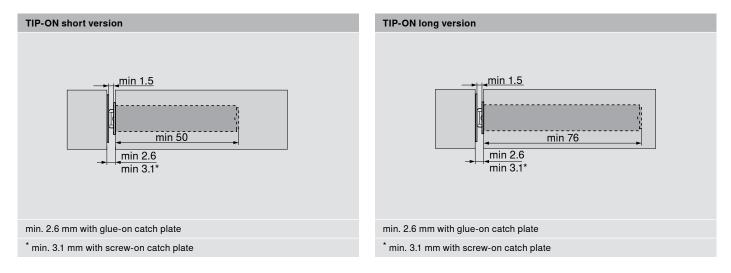
TIP-ON for drilling fixing position



TIP-ON adapter plate fixing position



Installation dimensions for front gap



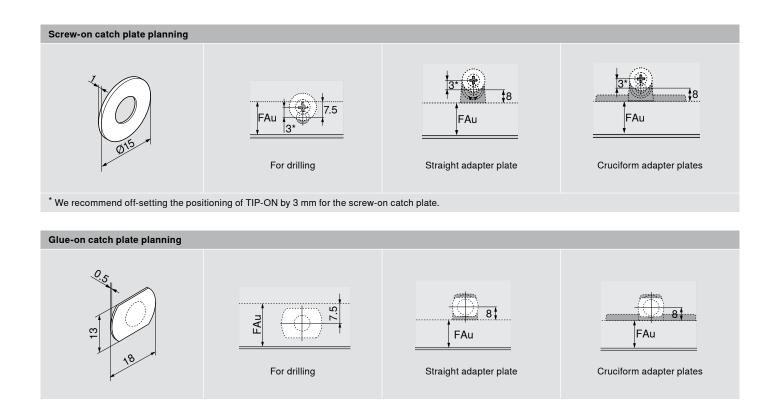
min 1.5

37

TIP-ON planning

AVENTOS HK top





Blum Canada Ltd. 7135 Pacific Circle Mississauga, ON, L5T 2A8 Tel.: 905-670-7920 Fax: 905-670-7929 Long Dist.: 1-800-670-9254 E-Mail: info.ca@blum.com www.blum.com



