

Flush folding partition walls without a bottom guide channel.

Hardware system for large wooden centre fold walls with panel weighing up to 80 kg (176 lbs.).

Description

HAWA-Centerfold 80/H is a hardware system for wooden centre fold walls with up to 80 kg (176 lbs.) heavy panels. Installations are simple to plan, and quick to assemble. A pivot bearing secures the first panel in the set; the others line up with the help of elegant, stainless steel hinges that bring the panels closer together and minimise the panel stacking space required, the panel set and the opposing end may also have a pivot door fitted. Attached to every other panel is a folding-/pivot door catch with an integrated, individually adjustable retainer, to hold the centre fold wall flush when closed.

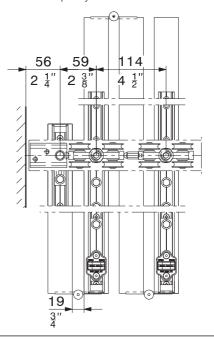
Mid-point panel suspension means that HAWA-Centerfold 80/H installations do not require a bottom guide channel. A bar bolt lock operated at handle height keeps out unwanted visitors. Alternatively, an unobtrusive deadbolt fitted to the bottom edge of the panel provides almost invisible locking. Both locks engage with floor inserts, or a locking plate.

Applications

Any situation where a simply operated, high-quality folding system is needed to partition a room. Equally suitable for residential and commercial settings, e.g. shopping centres, airports, hotels, restaurants and banks. $1\frac{1}{2}$ -piece thoroughfare doors in place of conventional hinged doors are most convenient in living space designed for handicapped people.

Features of the HAWA-Centerfold 80/H

- Minimum panel width 500 mm (1'7 11/16")
- Maximum panel width 900 mm (2'11 ⁷/₁₆")
- Panel thickness 35–45 mm (1 $\frac{3}{8}$ " –1 $\frac{25}{32}$ ") [Panel thickness 46–57 mm (1 $\frac{3}{16}$ " –2 $\frac{1}{4}$ ") available on special request]
- Maximum panel weight 80 kg (176 lbs.)
- No bottom guide channel
- Left and right-hand, inwards or outwards-opening installations all use the same components
- A communicating pivot door can be added to the panel stack, or the opposing end
- Vertical adjustment ± 3 mm (¹/₈")
- · Light and quiet running
- · Panel stack stores compactly



H A W A - Centerfold 80/H

Partial sets without hinges and top track


Sets can be individually assembled.		code	
lacksquare	Basic set with pivot bearing without guide	19535	
	Additional set without guide	19536	
	Pivot door set to folded stack (without trolley and top pivot bearing)	19620	
WA 7	Pivot door set for installation without bottom guide channel	19619	
HAWA-Centerfold installations do not need bottom guide channels.			

Partial sets comprising

Partial sets comprising						
		19535	19536	19620	19619	code
	Top pivot bearing	1	ı	_	1	16485
	Folding-/pivot door catch, adjustable	1	1	1	1	20426
	Four-wheeled trolley, M10, plastic-tyred wheels and suspension plate	1	ı	_	ı	16482
	Four-wheeled trolley, M10, plastic-tyred wheels with suspension plate and spacer	-	1	_	ı	16685
	Suspension profile alu, 208 mm (8 $\frac{3}{16}$ "), plain anodized, predrilled	2	-	1	3	10987
	Suspension profile alu, 550 mm (1'9 32'), plain anodized, predrilled	1	1	_	ı	19524
	Thrust bearing sleeve, D=20 mm (^{25*} / ₃₂), incl. driver	1	ı	_	1	19515
	Cover cap for top fixed suspension, plastic anthracit-grey RAL 7016	3	1	1	3	20907
	Vertical adjustment key	1	_	_	_	10789
6/	Suspension assembly locking wrench	1	-	-	-	14861
	Fork spanner SW 13 mm $(\frac{17}{32})$	1	_	_	_	19128

Installation examples

One-sided installations filling an aperture up to 6000 mm (19'8 $\frac{7}{32}$ ") width are possible using the $1\frac{1}{2}$ -panel basic sets, supplementary and pivot door sets – or double this figure for two-sided installations. HAWA-Centerfold 80/H installations are executed without bottom guide channels.



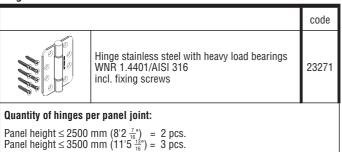
These examples illustrate just some of the possibilities.

H A W A - Centerfold 80/H

Top tracks

Caution: Hole positions vary.		mm/inch	code
	Top track alu, plain anodized,	6000 (19'8 ⁷ / ₃₂ ")	16852 16853
	predrilled	cut to size	

Hinge



Hollow seal

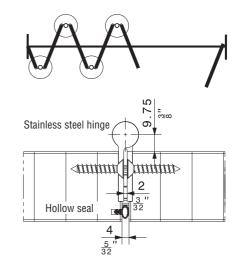
44

	roll of	code
Hollow seal, rubber black	10 m (32'9 ²³ / ₃₂ ")	19657

Hinge

High loadbearing capacity means that panels up to 2500 mm (8'2 $\frac{7}{16}$ ") tall require just two hinges.

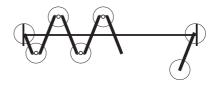
Hinge positions



Hollow seal

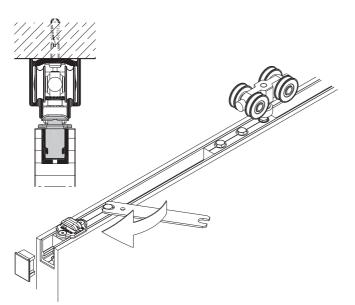
Hollow cross-section seal strips eliminate the problem of light penetrating through gaps between panels.

Hollow seal positions



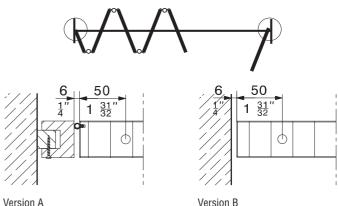
Folding-/pivot door catch

Every other panel has a Folding-/pivot door catch (200426). Panels can thus be held flush in position without operating a locking mechanism.



Wall attachment

Hawa AG recommends a compensation strip for optimum wall attachment. In combination with hollow seal code 19657, this results in the elimination of the light gap and reduces draughts to a minimum. Doors that close directly against the wall must have 6 mm $\binom{1}{4}$ ") clearance.



 $\begin{array}{lll} \text{Version A} & \text{Version B} \\ \text{With premises-fitted compensation} & \text{Direct wall attachment requires} \\ \text{strip and hollow seal code 19657} & \text{6 mm} \left(\frac{1}{4}^n\right) \text{ clearance} \end{array}$

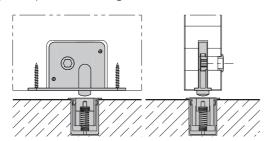
Subject to modification. Metric specifications are exact. Inches are approximate.

Locks

		code
	Deadbolt lock, galv. steel deadbolt 13 mm $\binom{17u}{32}$	10726
	Bar bolt lock, square/hexagonal socket, backset 42,5 mm (1 $\frac{11}{16}$) Assembly dimensions: \rightarrow page 79	19592
	Thumbturn, chromium finish for panel thickness 35 to 40 mm (1 $\frac{3}{8}$ " to 1 $\frac{19}{32}$ ")	13789
	Thumbturn, chromium finish for panel thickness 41 to 57 mm (1 $\frac{5}{8}$ to 2 $\frac{1}{4}$)	19806
0	Slip-fit rose, brass dull nickel finish	13858
	Key for deadbolt lock 10726	10723
	Floor-mounted sleeve with oblong hole and chromium plated brass spring cover	
	Rosette for floor-monted sleeve 13787	
(a) (b) (c) (c) (c) (c) (c) (c) (c) (c) (c) (c	Strike plate, chromium-plated steel	13130

Deadbolt lock

The deadbolt lock code 10726 provides unobtrusive, barely visible locking at the panel bottom edge.



Locking with floor-mounted sleeve code 13787

Order specifications

- Type and quantity of partial sets
- · Length of top track
- \bullet Quantity of hinges, \rightarrow calculation details

Optional order specifications

- Type and quantity of locks
- · Quantity of hollow seals

Planning / installation

For planning and installation purposes, please use planning and installation instructions code 19587.

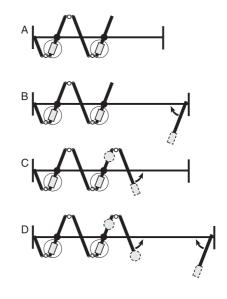
And for door thicknesses 46-57 mm additionally code 20086.

Locks

Additional deadbolt or bar bolt locks may be fitted for safety and to keep out unwanted visitors.

Locking from the inside engages the floor-mounted sleeve code 13787. Mortice locks can be used to secure pivot doors.

Lock positions



- (D Deadbolt lock or bar bolt lock
- Door edge bar not supplied by Hawa AG
- Mortice lock not supplied by Hawa AG
- Pivot door

Bar bolt lock

Bar bolt lock code 19592 allows locking the folding wall at handle height.

