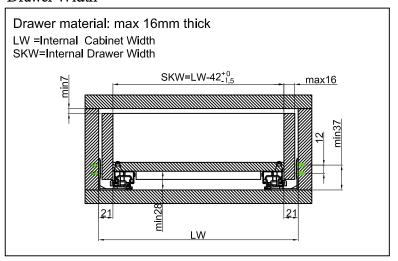
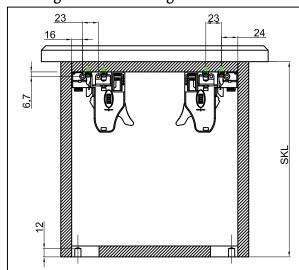
# Drawer Dimensions(mm)

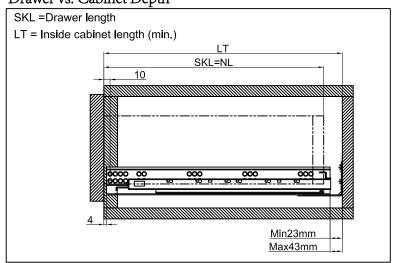
## Drawer Width



### Locking Device Mounting



#### Drawer vs. Cabinet Depth



825305

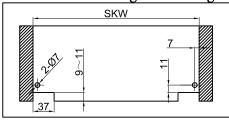
12"

305

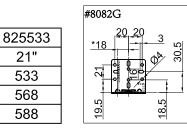
340

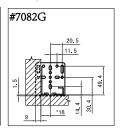
360

## Drawer Back Drilling & Notching



# Rear Bracket Mounting





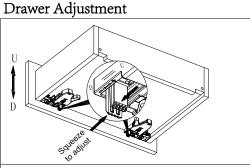
Drawer Length (SKL)

Slides Nominal Length (NL)

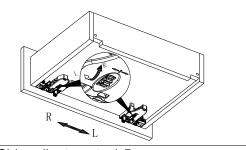
Min. Inside Cabinet Length (LT min)

Max. Inside Cabinet Length (LT max)

Item Code



Heigh adjustment 0~+3mm.



Side adjustment ±1.5mm.

825381

15"

381

416

436

825457

18"

457

494

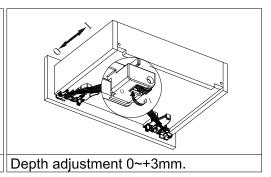
514

21"

533

568

588



<sup>\*</sup> Side adjustment ±1.5mm, provided that the drawer size is within tolerance.