

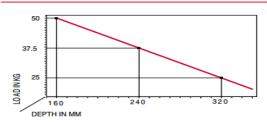
# KALABRONE Wall Shelf Support




KALABRONE is a shelf support for freestanding shelves. Features a captivating design for current market demands.



### COMBINATION SHELF LOAD AND SHELF DEPTH (The figures refer to 1 shelf support)





+ shelf weight = 25 Kg MAX

## Advantages/Benefits

- ✓ The soft engineering plastic element on the upper bracket guarantees perfect adhesion to the shelf, protecting the shelf from accidental removal.
- ✓ Its solid structure guarantees a load capacity of 25 kg per support for a shelf 320 mm deep.
- ✓ The two available finishes (satin nickel and bright chrome will add a touch of elegance and distinction to your room.
- ✓ A locking device allows the shelf to be firmly in place.
- ✓ Zinc alloy material.
- ✓ Exclusive to Richelieu.
- ✓ Kalabrone offers two adjustment options:
  - ✓ Vertical: through the oval hole positioned on the upper bracket (+3, -3mm)
  - ✓ Tilt: through an adjustable screw positioned on the main support (3mm).

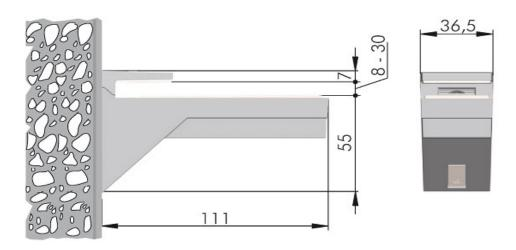
Product number	Load rating/support	Shelf Thickness	Finish
166210140	Max 25kg ( 55lbs)	8 to 30mm (5/16" to 1-3/16")	Bright Chrome
166210185	Max 25kg ( 55lbs)	8 to 30mm (5/16" to 1-3/16")	Satin Nickel



# KALABRONE Wall Shelf Support

Ī

#### **Technical drawing & Assembly**



#### INSTALLATION, LOCKING SHELF AND ADJUSTMENTS

