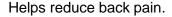


Richelieu New Product: Lift Mechanism & Bed Frame with Storage Unit



The Best Two-in-One Combo

- Provides additional storage space in the bedroom
- Gives easy access to bedding and pillows





Advantages and Benefits

- ✓ Attached handle helps lift the frame with minimal effort
- ✓ Frame raises horizontally or at a 45-degree angle
- ✓ Dual gas piston provides strength and stability
- ✓ Latch automatically engages when the mechanism is in the horizontal position
- ✓ Crossbar junction of the two mechanisms provides unparalleled stability, unique on the market
- ✓ Mattress holders prevent tipping

Easily stores bedding, pillows, and other cushions under the frame.





Effortlessly extends and closes.



| Proc | Luct N | Num | her |
|------|--------|-----|-----|

Description

WEBKIT1010761

Lift mechanism (XULT39LM) and single bed base (XULT39BMU)

WEBKIT1010762

Lift mechanism (XULT54LM) and double bed base (XULT54BMU)

WEBKIT1010763

Lift mechanism (XULT60LM) and queen bed base (XULT60BMU)

WEBKIT1010764

Lift mechanism (XULT80LM) and king bed base (XULT80BMU)





Richelieu New Product: Lift Mechanism & Bed Frame with Storage Unit

Attached handle makes lifting the bed frame easy and effortless.





Close-up view of double piston and crossbar at a 45-degre angle.






New Product: Lift Mechanism & Bed Frame with Storage Unit

Technical Information

| Product Number | Base Width | Base Depth | Dynamic Load Rating | Slat Number Per Base |
|----------------|---------------------|--------------------|---------------------|--------------------------|
| WEBKIT1010761 | 1020 mm (40-3/16'') | 1930 mm (76'') | 40 kg (88 lb) | 13 |
| WEBKIT1010762 | 1400 mm (55-1/8'') | 1930 mm (76'') | 50 kg (110 lb) | 13 per side; total of 26 |
| WEBKIT1010763 | 1550 mm (61'') | 2060 mm (81-1/8'') | 65 kg (143 lb) | 14 per side; total of 28 |
| WEBKIT1010764 | 1960 mm (77-3/16") | 2060 mm (81-1/8") | 75 kg (165 lb) | 14 per side; total of 28 |

BEDSIDE HOLES PLAN

- 1) VALID FOR METAL BASE SIZE: 102 X 193 CM, 140 X 193 CM, 155 X 206 CM AND 196 X 206 CM
- 2) BED CONTAINER UNIT MUST BE + 3 CM WIDER AND 5 CM LONGER THAN METAL BASE SIZE BED SIDE MINIMUM HEIGHT = 26 CM






Richelieu New Product: Lift Mechanism & Bed Frame with Storage Unit

Included Products

Bed frame, left and right lift mechanisms, fittings, mattress holders, stabilizing bar, mounting instructions.



Suggested Products

These 4 metal corners give better support to the bed system.









Product Code

Description

C240BMU

Set of 4 corners 100 mm (3-15/16") x 100 mm (3-15/16") x 240 mm (9-7/16") for bed base