Richelieu

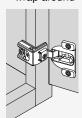
Version: 12-2004

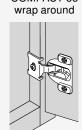


Mounting plate attachment

One piece assembly

COMPACT 38N COMPACT 38C/39C COMPACT 38 wrap around wrap around







COMPACT 33 COMPACT 33 edge mount wrap around



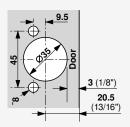


Two piece assembly

COMPACT 33 face mount

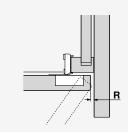


Hinge cup centerpoint



Cup centerpoint and MINI-PRESS / MINIDRILL setback position is **20.5** (13/16")for COMPACT hinges.

Minimum reveal

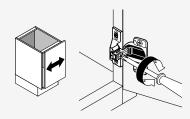


A minimum reveal per door is required to keep the door from binding and varies depending on door thickness (see Minimum reveal table for each hinge).

Three-way independent adjustment

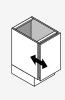
Side adjustment

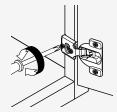
Side adjustment possible on all COMPACT hinges except 38. series. COMPACT 38C/39C have cam side adjustment.



Depth adjustment

COMPACT 38N, 38C and 39C have cam depth adjustment.



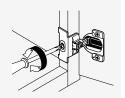


= Door thickness

Height adjustment

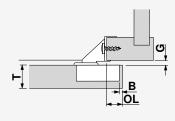
All COMPACT hinges are independently height adjustable.





One piece mounting plate

Hinge dimension abbreviations



B = Boring distance **OL** = Door overlay

G = Door overlay

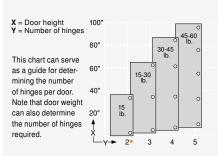
P

P = Door protrusion (at max. opening)

R = Reveal

S = Hinge arm protrusion

Hinges per door



* The distance between the two hinges must be greater than the width of the door for maximum stability.